


# Slide 2




# Slide 3



• Please select the next button to begin.


you left the course.





# Objectives:

Identify what is problem solving? Identify the problem solving process How problem solving can assist to address prescription drug abuse in tribal communities. What resources are available to help with problem solving.

#### Slide 5



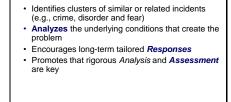




#### Slide 8



#### Slide 9



What is Problem Solving

COPS TRAINING What is problem solving? Identifies clusters of similar or related incidents (e.g., crime, disorder and fear) **Analyzes** the underlying conditions that create the problem

Encourages long-term tailored **Responses**Rigorous Analysis and **Assessment** are Key
Early experiments in Madison, WI and Newport
News, VA showed significant reductions in crime
and disorder problems were possible



Problem Solving: Scanning Analysis Response Assessment

Slide 11

# bal Problem Solving Strategies to Address Prescription Drug Abuse \*\*COPS\*\* TRAINING\*\*

#### S.A.R.A. Process Involves

- Identifying neighborhood crime, disorder and fear problems
- Understanding the conditions that give rise to these problems;
- Developing and implementing long-term solutions tailored to the problems and;
- Determining the solutions' impact on the problem

S.A.R.A. Process Involves

Identifying neighborhood crime, disorder and fear problems

Understanding the conditions that give rise to these problems;

Developing and implementing long-term solutions tailored to the problems and; Determining the solutions' impact on the problem

Slide 12

# Tribul Problem Schung Strauegies to Address Prescription Drug shase S.A.R.A.

- **Scanning:** Problem identification is this really a problem?
- Analysis: Learning everything you can about the problem
- Response: Developing short & long-term responses
- Assessment: How did we do?

S.A.R.A.

**Scanning:** Problem identification – is this really a problem?

**Analysis:** Learn everything you can about the problem


**Response:** Short & long-term responses

**Assessment:** How did we do?

Which Step is most Important? Which do we spend the least amount of time?




#### Slide 14



#### Scanning:


Confirms a problem exists
Determines frequency and persistence
Examines how problems are similar (behaviors, location, persons, time, events)
Identifies consequences of the problem for police and community
Prioritizes problems
Develops broad goals

#### Slide 15



Scanning: Asking the right questions The following are some critical question you should ask in analyzing your particular problem of prescription fraud: Victims

- Whom does prescription fraud directly victimize?
  Pharmacists
  Doctors
  Health Care Services
- Whom does prescription fraud indirectly affect?
   Offenders
   Family members
   Community members



## Scanning:

#### Offenders:

3. What are the offenders' characteristics?

Age Gender Profession

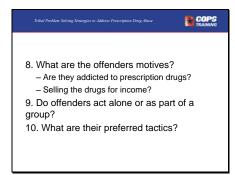
4. Where do they live, go to school, or work?

In community

Outside community

- 5. What is the pattern of offending?
- 6. Is the fraud intermittent or regular?
- 7. Is there a regular time span between fraudulent acts (e.g., based on how long it takes to exhaust a supply of drugs)?

#### Slide 17



#### Scanning:

8. What are the offenders motives?

Are they addicted to prescription

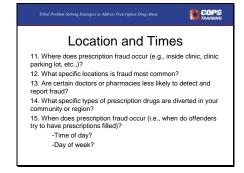
drugs?

Selling the drugs for income?

9. Do offenders act along or as part of a group?


10. What are their preferred tactics?

#### Slide 18



#### **Locations and Times**

- 11. Where does prescription fraud occur (e.g., inside clinic, clinic parking lot, etc.,)?
- 12. What specific locations is fraud most common?
- 13. Are certain doctors or pharmacies less likely to detect and report fraud?
- 14. What specific types of prescription drugs are diverted in your community or region?
- 15. When does prescription fraud occur (i.e., when do offenders try to have prescriptions filled)?
  - -Time of day?
  - -Day of week?



#### Slide 20



#### ANALYSIS


"What Do You Know About the Problem?"

- Use everyone's information police, social services, treatment, education, youth groups.
- · Narrow the scope of the problem
- Identify a variety of resources and persons responsible for addressing the problem
- Without Analysis, long-term solutions are less likely

#### Analysis;

Use everyone's information – police, social services, treatment, education, youth groups. Narrow the scope of the problem: Identify Harms – "Small Wins"
Identify a variety of resources and persons responsible for addressing the problem Without Analysis, long-term solutions are less likely

#### Slide 21



#### Analysis:

Problems associated with Prescription Drugs
Violence
Theft from pharmacies
Thefts of family and friends
prescriptions
Addiction
Child abuse and neglect
What other problems are related to
drugs in tribal communities?



#### Analysis:

Derived from "Routine Activities Theory" Primary tool to explore recurring crime and disorder problems Addressing 2 or more sides of the triangle will reduce the problem

#### Slide 23



#### Analysis:

Research shows that crimes "Cluster" by:

**Behaviors:** identify theft, prescription drug theft, Dr. Shopping, prescription fraud addictive behaviors, child abuse and neglect

**Place:** family and friends residences, "pharming" parties, internet purchases
Research reveals 60% of crime occurs at 10% of locations

**Persons:** addicts, sellers (wait outside health services to purchase prescriptions), children and youth

Research reveals 55% of crime committed by 10% of offenders and 10% victims involved in 40% crime

**Time:** Time of day, day of week, events, etc...

#### Slide 24



- social workers, tribal court, tribal leaders

  Victim Guardians: police, neighbors,
  friends, family and others who happen to be
- in the same placePlace Managers: Friends and family

homes, Dr. Offices, Clinics

# Analysis;

Offender Handlers: family, friends, counselor's, health care workers, doctors, social workers, tribal court, tribal leaders Victim Guardians: police, neighbors, friends,

**Victim Guardians:** police, neighbors, friends, family and others who happen to be in the same place

**Place Managers:** Friends and family homes, Dr. Offices, Clinics



#### Slide 26



· Consider short and long-term solutions

Target/victim

• Tailor responses to unique needs of community

Response;

Research what other agencies are doing Research "POP Guides" Tailor strategies to problem – not symptoms Be creative - engage stakeholders Attack at least 2 sides of PAT Tailor responses to unique needs of community Consider short and long-term solutions

#### Slide 27




"Establish Realistic Objectives"

- Can you eliminate the problem?
- How can you reduce the problem?
- · How can you reduce the harms?
- How can you deal with the problem better?
- What parts of the problem can you remove from police consideration?

#### Response:


Can you eliminate the problem?
How can you reduce the problem?
How can you reduce the Harms?
How can you deal with the problem better?
What parts of the problem can you remove from police consideration?




#### Responses:

Plans to develop collaborative partnership to fight prescription drugs and DEC?
How to educate tribal leaders & the public?
How can you get other government and private sector agencies involved?
Do you include methods to incorporate cultural healing and education into fight against prescription drug abuse and DEC?
What other responses can you implement?

#### Slide 29




#### Slide 30



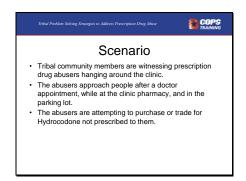
#### Assessment:

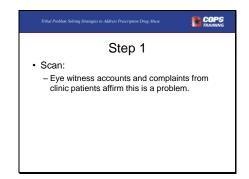
How do you evaluate your efforts?
Do you look at both quantitative and qualitative data? Why are both important?
Do you identify what worked and what didn't – "Go back to Analysis & Responses?

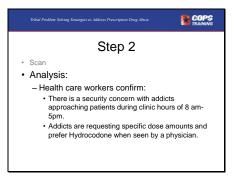
NOTE: Keep assessments going so others in the future don't reinvent the wheel




# Slide 32









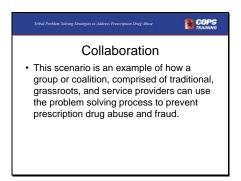
# Slide 35







# Slide 38







#### Slide 41







#### Conclusion

- By becoming more informed you have completed an important step in awareness and prevention.
- Please complete the post-course quiz to demonstrate your comprehension of problem solving to address prescription drug abuse.

#### Conclusion

Becoming more informed you have completed an important step in awareness and prevention. Please complete the post-course quiz to demonstrate your comprehension of Tribal problem solving strategies to address prescription drug abuse.

#### Slide 44



Thank you for completing this course. By becoming more informed you have completed an important step in awareness and prevention.

Please complete the course evaluation, then you may then print your certificate of completion.

# Congratulations

Thank you for completing this course. By becoming more informed you have completed an important step in awareness and prevention.

Please complete the course evaluation, then you may then print your certificate of completion.